







MAKE AN ENTRANCE

custom-built high security composite doors





Historically, the choice of entrance doors has been limited to PVCu or timber doors. Composite doors have become more widely available, and with more choice than ever. Our superior glass reinforced plastic (GRP) composite doors have high impact resistant skin with a beautiful woodgrain finish which gives an authentic and premium aesthetic.

Tried. tested and trusted.

The front door is used every day. It protects us and our possessions and helps keep our home safe and warm. All the while, we expect it to look good, and stay looking good.

Our Visage door range combines innovation and simplicity with the performance you'd expect from a modern composite door.

The skins on our door are manufactured from GRP. They are compression moulded to give a high definition panel design which offers authentic timber appearance and the thermosetting manufacturing process means that they are unaffected by variations in temperature.

The stiles and rails are of a water resistant composite material and are bonded to the skins. The insulating core consists of 100% CFC-free polyurethane which provides superior thermal performance and enhances the doors soundproofing. The finished product is a door which is strong, stable, durable, secure and which is indiscernible from timber.

Outer Frame

Specially designed 70mm uPVC outer frame with dual seal weather proofing and a choice of thresholds to meet every requirement including new regulations for mobility access.

Glazina

24mm toughened safety glass double and triple glazed units with a choice of decorative glass to further enhance the appearance of your door. All doors come with high security multipoint locking with a choice of finishes that meet the requirements of the latest security standards.

The benefits of purchasing a GRP Door

Energy Efficient

The rising cost of energy bills and the impact on the environment means we all want to keep our consumption to a minimum. Tests prove that a Visage door is 19% more thermally efficient than a 48mm solid timber core composite door and 17% more thermally efficient than a 44mm traditional timber panelled door.

Exceptional Security & Durability

Our GRP composite doors offer enhanced security thanks to its rigid polymer sub-frame, high density insulated core and high impact resistant GRP skin.

Stunning Aesthetics

Visage door range features our latest innovation where the flush-fitted innerframe sits level with the moulding to give sleek lines and a finish which is unsurpassed.

Low Maintenance

Your Visage composite door has been designed to be easy to maintain. To keep the door clean, prolong the life of the surface finish and protect your warranty, we recommend you wash it regularly using warm soapy water (washing up liquid is ideal) and a soft, lint-free cloth.



Quality you expect

We have the best product in the market by far. Our superior Visage doors have a high impact GRP resistant skin with a beautiful woodgrain finish which gives a Visage door an authentic and premium aesthetic.

Engineered wood

For improved stability.

Water-resistant composites

Thanks to the water-resistant polymer composite rails, our doors will help keep water absorption away, this helps prevent a bowed door that could happen with solid timber core composite doors on the market.

Reinforced core

The reinforced central board gives you extra reassurance that your Visage door is both solid and secure.

Secured by Design Upgrade available

"Secured by Design" is the official UK Police initiative supporting effective crime prevention and security standards for a large range of products.

 The SBD logo is the only symbol that guarantees national Police approval of the product.

 Visage doors meet the "Police Preferred Specification" and such are "Secured by Design".

• SBD option will improve your security and you may even get a discount on your home insurance cover.


Technical Specification

- 1. Steel reinforced 70mm PVCu frame, extruded to B7413 specifications
- 2. Adjustable high security hinges
- 3. Cassette system with 24mm toughened or laminated glass unit
- 4. 3 point Yale multipoint locking system with high security hookbolts that meet police preferred security specification
- 5. Fully sealed door leaf to prevent water penetration
- 6. Embossed woodgrain texture for traditional look and feel of timber
- 7. Stylish stainless steel handles for ultimate corrosion free performance with a "slam shut" option
- 8. Stylish stainless steel 180° letterplates for ultimate corrosion free performance
- 9. Optional high performance, low aluminium threshold providing wheelchair access, improved looks and weatherability.



All doors are UKCA marked in line with the Construction Products Regulation July 2013.

www.visageonline.co.uk



New Orleans detail Crystal Flower detail

A decorative glazing panel adds style and personality to your door whilst letting natural light fill your home. Designed to keep in the warmth and with a large range of different designs, colours and glass patterns to choose from; you are able to give your door the perfect finishing touch. Once you've chosen your door it's time to turn your attention to the detailing - deciding which glazing perfectly suits your choices, your home and your personality.

Privacy Level

Glass Style
New Orleans
Scotia

Dorchester

Edwardian
Lunna
Aspen
Majestic
Noir
Kara
Delta
Nevis
Olympic
Prairie
Flair
Trieste

Cameo

Tate Miami Aspen INOX Horizon

Crystal Flowers

Caledonian Rose

Letters & Numbers

5

Classic
Dual Aspect
Tahoe
Zinc Star
Mayfair

Infinity
Kensington
Canvas
Aurora
Palma





2

3









Zinc Star detail



Aurora detail



Kara detail



Kensington detail



Palma detail

Satin









Dual Aspect

Kensington glass detail



Aspen

Caledonian



Cameo



Classic



Dual Aspect



Dual Aspect



Dual Aspect



Edwardian



Tahoe Available in Blue, Red, Purple, Green and Black

Arch and Brow detail available on the Bamburgh Doors



York with Mayfair glass



Conway with Classic glass



Duck Egg Blue with Noir Glass



Green with Dorchester Green glass



Red with Duel Aspect Red



Elegant and Contemporary

Anthracite Grey with Horizon glass

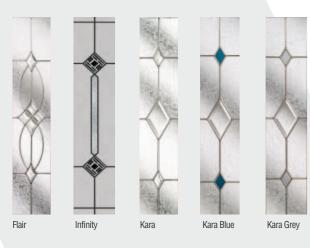
BAMBURGH


White with Mayfair glass


Visage® COMPOSITE DOORS

As the Bamburgh is a number one choice among our customers we now provide a far greater selection of decorative styles. Many of our glass models are brand new and are reflective of the very latest technology in the industry. All decorative designs are hand crafted and small inclusions and uneven surfaces are all part of the handcrafted character of the glazing and should not be deemed as a fault.











Bamburgh Black with Infinity glass



Bamburgh Black with New Orleans glass




Ultramarine Blue with Mayfair glass

7



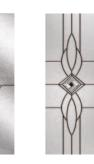
The Lindisfarne door depicts a vintage look reflecting the style of the 1930's.

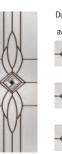



















Caledonian Rose



































Visage® COMPOSITE DOORS































Chartwell Green with Kara glass



Red with Prairie glass



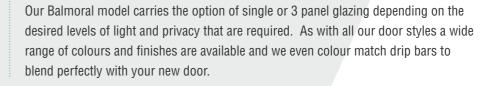
Green with Dorchester Green glass



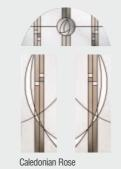
Oak with Lunna glass



Chartwell Green with Dorchester Green glass and rounded furniture



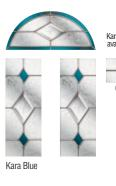


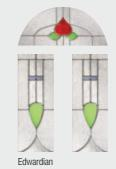


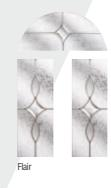








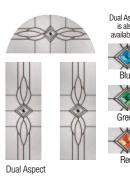


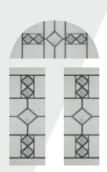


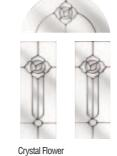


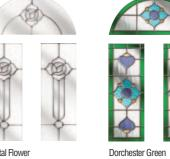





























BALMORAL

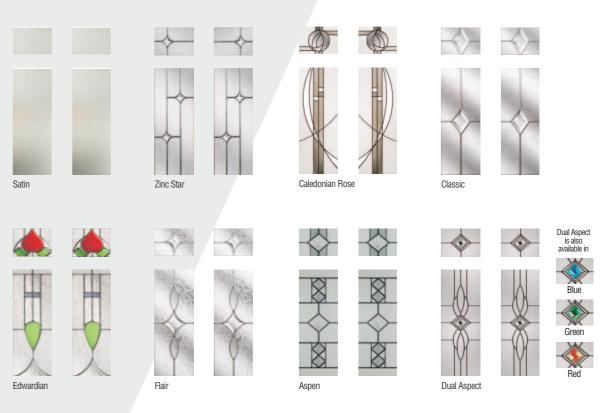
Stylish and Traditional


Blue with Sunburst glass



Chartwell Green with Kara glass

The Edinburgh is perhaps our most distinguished door with an abundance of character and style. Available as a solid door, 2 panel or even a lavish 4 panel this design can truly make an entrance grand.





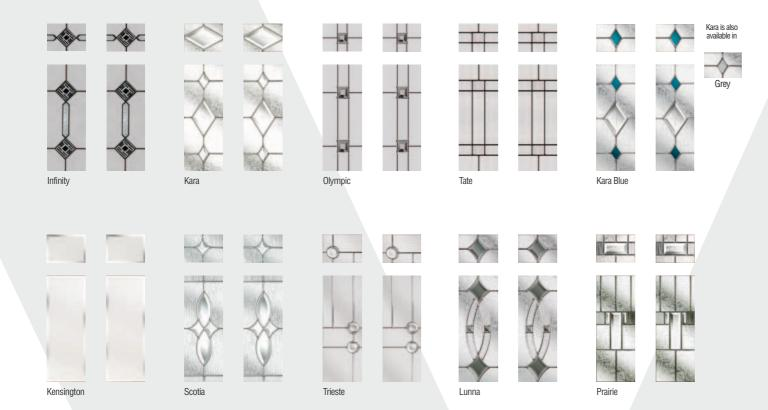






Edinburgh 4 Black with Noir glazing

Crystal Flower





Claret Red Edinburgh 2 with Scotia glass



Edinburgh Solid Blue



Powder Blue with Trieste glass



Anthracite Grey with Lunna glass



Standard Blue with Crystal Flowers glass

The Windsor style maximises the amount of light that can flood into an entrance, yet each glazing option still provides good levels of obscurity.





White with Windsor Astragal




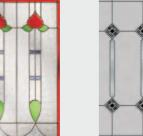
Red with Infinity glass



Windsor with Internal Blind (only available in white)



















Sandblasted with number





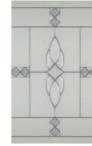





Windsor Astragal



Georgian Cassette





Crystal Flower



Dorchester Green



Kensington



Mayfair



Kensington Grill






Red with Kara Edwardian glass



New Orleans





Blind Internal (only available in white) Mini blind right hand mechanism only when viewed from the inside.





Blue with New Orleans glass


The Warkworth features a larger aperture to meet a demand for more light in your entranceway with many glass design options.





























Horizon detail



Chartwell with Zinc Star glass

This elegant arch lets light flood into your home whilst giving a softer feel from the stylish curved design. A large, single glazed panel highlights the delicate intricacies of the glass within.





Kara Blue

Scotia











Sandblasted with number





Zinc Star



Georgian Bar Sunburst





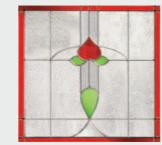
Black with Georgian Grid

Crystal Flower

Mayfair



If your property suits a '1930's' nostalgic look, this door is the stylish choice. Alnwick features a classic full glazed top with bespoke options as shown.









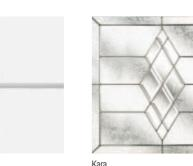




Grey with Kara glass



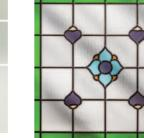






Inserted in glass or surface mounted Astragal Bar option.

Mini Blind (only available in white) Mini blind right hand mechanism only when viewed from the inside.





Dorchester Green



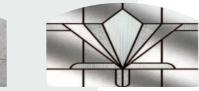


Sandblasted with number





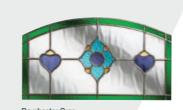






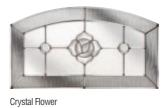





























Kensington

Crystal Flower glass



WINCHESTER \

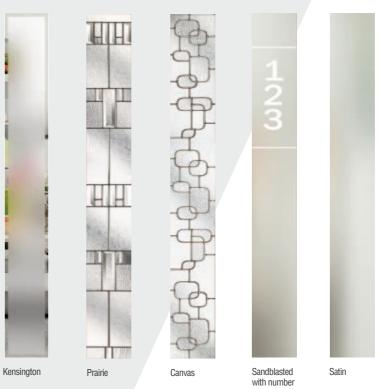
Elegant Appearance

White with Mayfair glass

Stoney Ground with Edwardian glass

Smooth finish and a large, slim glazing panel give this door another twist on that modern, stylish look. Glass available: clear, obscure, plus new patterns as shown.





Horizon

www.visageonline.co.uk

New Orleans



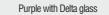


Green with Canvas glass



Prairie glass







Turquoise with Aurora glass

This door really provides the opportunity to be different and have an entrance that is truly unique. With a cutting edge modern look, it is equally suitable for properties of every style.



















Kara Blue















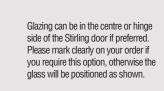






Blue with Prairie glass





Mayfair



Zinc Star


Tahoe is also available in





Kensington







New Orleans

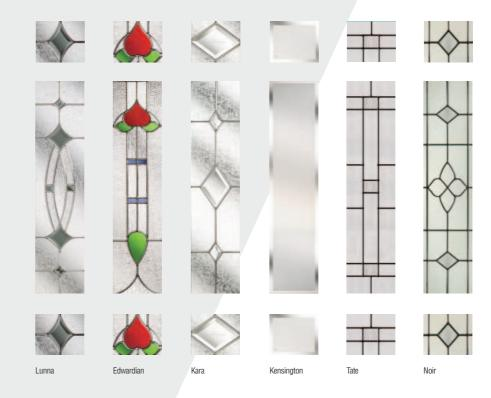
Tahoe Blue



Our contemporary door range gives your home instant wow factor. Available in a huge range of colours and styles, and with a series of modern glazing designs.

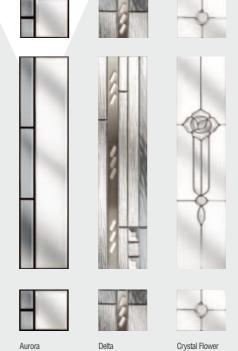









Black with Kara glass



Caledonian Rose





Trieste

Olympic

Zinc Star



Grey with Tahoe Blue glass, including off-set bar handle



Red Lyon Inox door with Tahoe Red glass



Anthracite Grey with Lunna glass and Bow Handle



Standard Blue with Horizon glass

It has been an industry problem for some time that when composite doors have non standard side panels the decorative glass does not match well or at all across the whole doorset. We are now proud to offer a solution to this problem with a lavish range of suited adjustable side panel options.

Key Benefits

Each decorative design is perfectly suited to carry luxury decorative glass designs from the door through to the side panels. Our side panel combinations are available in various sizes and colours.



Black Cottage Slim with Majestic glass and matching PVC side screens



Black Bamburgh with Lunna glass and matching side screens

Composite Side Screen options

Visage° COMPOSITE DOORS

Composite side screen panels are available in all colours and glass options from the Bamburgh, York or Conway styles.

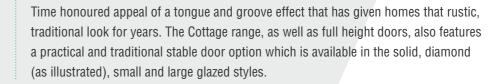
Arch and Brow detail available on the Bamburgh Doors



Conway with Classic glass



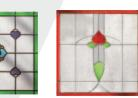




Cottage Stable Large



Chartwell with Dorchester Green glass









123

Kensington

Sandblasted with Number



Mayfair





Georgian Bar

Inserted in glass or surface mounted Astragal Bar option.



Mini Blind (only available in white)

Mini blind right hand mechanism only when viewed from the inside.



Cottage Slim



Red with Edwardian glass





Caledonian













Dual Aspect Black

Kara Blue



Lunna

Mayfair

Prairie

Trieste

Zinc Star



COTTAGE DOORS

Rustic and Authentic

Stable door with Scotia glass

Visage° composite doors

Cottage Small



Basalt Grey with Prairie glass






Caledonian Rose

Kensington



Mayfair













Cottage Windsor



Chartwell with Lunna glass

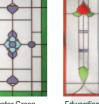





Winsor Astragal


























123



Mini Blind (only available in white) Mini blind right hand mechanism only when viewed from the inside.

Kensington Georgian Grill



Cottage Diamond

















Cottage 3 Diamond

















Lunna















Our range of stunning Inox glazed doors combine the high performance of GRP composite materials with beautiful style to give a truly contemporary look to any entranceway.

This range of doors use stainless steel glazing frames to the outside, which as well as adding a distinctive European flair, are guaranteed to keep their high shine and stunning looks for years to come.

This door features a fixed stainless steel bar or bow handle on both sides. On closing, the door will automatically lock and the key is needed to gain entry from outside.



Bern Lyon Black with Kensington glass White with Aurora glass




Munich Buckingham Grey with Tahoe Blue glass



Nice Colza Yellow with Tahoe Blue glass



If you prefer a plain look, choose satin glazing. Glazing has built in obscurity – see page 4.



Internal view of the Inox door



Black with Taho Blue glass

Bern Range

Munich Range

Tahoe is also available in

Red

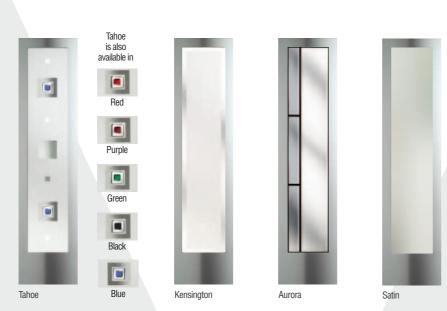
Purple

Black

Kensington

Aurora

Satin







Turquoise with Aurora glass



Chartwell Green with Aspen Black glass


www.visageonline.co.uk



Blue with Kensington glass







Δ

Traditional

Knockers














Letterplates











Inner protective housing has unique concealed hinge to prevent attack. Inner flap has positive stop feature for maximum protection. SBD Letterbox only.

Handles













Antique Black features a traditional

Viewers





Numbers



Rim Latch For extra security add the Optional Rim Latch traditional lock



Rounded

Knockers





















Stainless Steel

Rose Gold

Satin Nickle

Handles



Cylinder Pulls













Numbers







Stainless Steel

PULL HANDLES

Our composite doors feature multi-point locking, securely fastening the door to a reinforced frame with a combination of hookbolts and deadbolt. Additional option of a traditional slam shut facility.

Locking options include:

- Handle operated hookbolts as standard
- Slam shut facility* whereby when the door is closed it can only be opened from the outside with a key
- · Stable door locking, features handle operated hookbolt and deadbolt to top, thumb turn operated and deadbolt and internal shoot bolt to bottom.
- Autolocking options.
- * Please note that for complete security the locks should be fully engaged by lifting the handle and engaging the key



Heritage finger pull escutcheon







- · Eliminates the need for handles.
- Complements both contemporary and period door designs, with the key escutcheon fitted to the top section of door.
- On closing, the door is locked on the latch and the key is needed to gain entry from outside. Full security is achieved by turning the key to engage the deadbolt.









For the Ultimate Security Cylinder

- Sacrificial external side designed to leave the door secured after a snap attack
- Anti-snap, anti-pick, anti-bump, anti-drill, anti-screw
- Supplied with 3 Yale branded dimple cut keys
- Unique key identification for added security





The SBD logo is the only symbol that quarantees national Police approval of a product.

We are proud to present a fine collection of precision hand crafted luxury 316 grade stainless steel pull handles. Core ranges are available as both a traditional round pull and as an ultra-modern rectangular handle and both come in a wide selection of sizes. We have also added our brand new luxury black handles which carry some impressive and unique benefits. Smooth black handles can suffer from hairline scratches but our handles have a specialty textured black finish which is not only aesthetically pleasing and particularly modern but also is far more resistant to surface scratches.



Offset Bar Handle option



Square Black Bar handle

Central Pull Knob

Bow Handle **Brushed Stainless Steel** 558mm



- Advanced multi pin tumbler mechanism
- TS007 3 star Kite-marked Secured by Design

- Available in double or thumb-turn variants





900mm Bar Handle

Brushed Stainless Steel/

Black, Round or Square

1200mm Bar Handle

Brushed Stainless Steel/

1500mm Bar Handle

Brushed Stainless Steel/

Black, Round or Square

WHAT TO LOOK FOR IN A DOOR

Carefully curated in-house, our non-toxic, odourless, low emission and eco-friendly bespoke paint range offers something different.

Discover deeper, richer tones; classic and delicate neutrals; and shades designed to bring joy. Each door is sprayed by one of our skilled paint specialists, using the very latest technology in one of our paint booths. This ensures a flawless finish, every time. We paint every door by hand so there's a perfect colour match between the door and moulding on the glazing cassette.

You can choose a colour for both inside and out, and they don't need to match.





Disclaimer:

Colours shown should be used for guidance only as the limitations in the printing process may mean that colours vary from those illustrated.

for a hard copy of our colour chart.



We're confident you can't buy better!

The outward appearance of most replacement doors can be almost identical, but don't be fooled into thinking that all composite doors are more or less the same. The quality of materials, construction, overall design, locking and weatherproofing systems can vary immensely from manufacturer to manufacturer. To help make you aware of the features you should consider when buying composite doors, we've listed the main things to look for on this easy to use checklist. The specifications shown are standard on every Visage® door (unless shown as optional) and, as one of the very best systems on the market, we're convinced you can't buy better. But don't just take our word for it!

	Visage
U-values as low as 0.9 W/m2K.	V
Censolutions Ltd Gold Standard certification.	~
PVCu door frames made from world renowned PVC extruder Rehau.	V
Leading high security multipoint locking with tapered hooks for maximum weatherproofing.	V
High security, police approved adjustable hinges for maximum weight carrying and long term stability.	v
Stainless steel handles/letter plates/knockers give long term peace of mind and corrosion resistance.	V
Rehau door outerframe perfectly matches your Visage windows.	~
Exclusive glass designs to give you that unique difference.	V
Superior grade fastenings for doors. For year-in, year-out dependability the screws used to assemble the Visage doors are of a grade that have been independently tested to withstand 500 hours of highly corrosive salt spray.	V
Secured by Design option, is the official UK Police initiative supporting effective crime prevention and security standards for a large range of products.	V









DISTINCTION **DOORS**



Reproduction of this brochure in whole or part is strictly forbidden. All products in this brochure are copyrighted and legal action will be taken against any person or company found infringing our intellectual rights (Design and Patents Act 1988 Section 107 refers).

Due to variations in the photographic process, colours shown in this leaflet may vary from the actual product. It is advisable to refer to a product sample before making your purchase. All pictures shown are for illustrative purpose only, actual product may vary due to product enhancement.

The company has a policy of continuous product development and reserves the right to change any products and specifications given in this brochure.

